AUTODOME Series Mounts and Accessories

www.boschsecurity.com





The AUTODOME Series cameras represent the latest advancements in video surveillance technology. The cameras ship fully assembled in a pendant or an inceiling housing.

Bosch offers a host of mounts, power supply boxes, and accessories so you can tailor your installation for a variety of applications and environments. These items are sold separately so you purchase only the items you need, which saves money and simplifies purchases.

System overview

Mounting Options and Support Kits

Bosch offers a series of mounting options and support kits to tailor your AUTODOME installation to various environments.

Pendant Mounts

The AUTODOME indoor/outdoor pendant housings can be connected to an arm, a roof, or to a pipe mount. Pendant arm mounts are available with a connected power supply box or as a separate arm with connected wiring. All pendant arm mounts can be connected to a corner or mast (pole) adapter, extending the installation options.

- > 24 VAC, 120 VAC, and 230 VAC power supply boxes
- ▶ Pendant Wall, Corner, Mast, Roof, and Pipe mounts
- In-ceiling support kits for suspended ceilings and for IP54 certification
- ► Analog and IP Fiber Optic Communication Units
- Rugged polycarbonate, IK10-rated nylon, and highresolution acrylic replacement bubbles

In addition to the arm mounts, Bosch offers a pipe mount and a roof parapet mount. The pipe mount allows an AUTODOME pendant housing to be attached to a 1-1/2 inch (NPS) pipe (user-supplied). The roof parapet mount is an aluminum pole that secures an AUTODOME pendant to a roof surface. In addition, accessories are available to secure the parapet mount to a flat roof surface.

In-ceiling Support Kits

AUTODOME in-ceiling housings do not require optional accessories when mounting to drywall ceilings, but support kits are available for specific installation needs.

For suspended or drop ceilings, Bosch offers a kit that provides the necessary support to secure the in-ceiling housing to a ceiling tile.

Bosch also offers a kit that offers IP54 ingress protection for in-ceiling installation for 100/600 Series, while AUTODOME 7000 in-ceiling is IP54-compliant with no additional purchases necessary.

Power Supplies

Bosch offers a variety of stand-alone power supply boxes that are available without a transformer (for 24 VAC power input) and with either a 120 VAC or a 230 VAC transformer. Each power supply box offers 100 W output and the power supply box enclosures are NEMA-rated.

Also available are a trim skirt to improve the aesthetics of the power supply box and a replacement power supply box cover.

Fiber Optic Kits

The VGA-FIBER-AN (multimode) is an analog, fiber optic conversion kit for use with 100 and 600 Series AUTODOMEs. This module is a video transmitter/data receiver modules designed to be mounted directly into an AUTODOME power supply box.

The VG4-SFPSCKT is a unique media converter module for use with 7000 Series AUTODOMEs. This media converter is designed to accept a wide-range of 10/100 Mbps Small Form-factor Pluggable (SFP) modules for use with Multimode or Singlemode optical fiber with LC or SC connectors. The media converter module along with the SFP module is user-installed directly into the AUTODOME's power supply box to provide an integrated fiber optic solution.

Bubbles

Bosch offers a range of bubbles for in-ceiling and pendant housings.

AUTODOME replacement bubbles are made of polycarbonate or acrylic. (The IK10-rated bubble is made of nylon.) Rugged polycarbonate bubbles provide high impact resistance, and their optical clarity is comparable to glass or acrylic, although their surface is much softer. Acrylic bubbles offer enhanced image clarity for high-resolution images but are lowimpact. The IK10-rated bubble provides both impact resistance and HD quality image resolution. Clear bubbles offer maximum sensitivity by allowing as much light through as possible. Tinted bubbles offer covertness by making it difficult to see from the outside the direction the camera is facing. AUTODOME rugged polycarbonate and IK10-rated bubbles protect your camera from vandalism. Designed to meet stringent strength standards without compromising optical clarity, rugged bubbles can withstand impacts equivalent to a 4.5 kg (10 lb) weight dropped from a height of 3 meters (10 ft).

Cold Weather Accessory

The optional VG4-SHTR-XT extreme temperature kit allows an AUTODOME 600 outdoor pendant to operate in temperatures down to -60°C (-76°F), ensuring reliable operation in even the harshest environments.

Installation/configuration notes

AUTODOME Series cameras are available as fullyassembled pendant or in-ceiling units. These units are packaged without mounting hardware or accessories so that you can choose only the parts needed for your application and environment.

Pendant Mounts

Pendant housings must be mounted to an arm or to a pipe using one of the options below. Various mounting accessories are also available to extend these mounting options to a host of applications.

VGA-PEND-ARM	Arm mount with wiring, no power supply box
VG4-A-9543	Pipe mount for a 1-1/2 inch (NPS) pipe
VGA-ROOF-MOUNT	Roof mount with parapet only (requires additional purchase of VG4-A-9543)

Pendant Mount Accessories

Accessory	Description	For Use With
VGA-PEND- WPLATE	Mounting plate	VGA-PEND-ARM
VG4-A-9541	Mast (Pole) mount adapter	
VG4-A-9542	Corner mount adapter	
LTC 9230/01	Flat roof mount adapter	VGA-ROOF-MOUNT

In-ceiling Support Kits

In-ceiling housings can be mounted to a drywall ceiling out of the box, but Bosch offers various kits to attach an in-ceiling housing to a suspended or to a drop ceiling. Kits are also available to add IP54 environmental protection to these housings.

Support Kit	Description	For Use With
VGA-IC-SP	Bracket for suspended or drop ceilings	AUTODOME 100/600/7000 Series in-ceiling models
VGA-IP54K-IC	Gasket kit for IP54 certification	AUTODOME 100/600 Series models VG5-161-CT0 VG5-162-CT0 VG5-163-CT0 VG5-164-CT0 VG5-613-CCS VG5-613-CTS

Power Supply Boxes

Bosch offers power supply boxes for all mounting options and power supply accessories to enhance the aesthetics of the boxes.

Power Supply	Description	
VG4-A-PA0	Pendant Arm + Power Box without transformer (24 VAC)	
VG4-A-PA1	Pendant Arm + Power Box with 120 VAC transformer	
VG4-A-PA2	Pendant Arm + Power Box with 230 VAC transformer	
Power Supply	Description	For Use With
Fower Suppry	Description	

VG4-A-PSU0	No transformer (24 VAC input), 100 W	VGA-PEND-ARM VG4-A-9543
VG4-A-PSU1	120 VAC transformer, 100 W	VGA-ROOF-MOUNT
VG4-A-PSU2	230 VAC transformer, 100 W	

Power Supply Box Accessories

Accessor	у	Description	For Use With
VG4-A-TS	SKIRT	Trim skirt	VG4-A-PSU0 VG4-A-PSU1 VG4-A-PSU2

Fiber Optic Kits

The fiber optic kits extend the range that the AUTODOME camera can receive commands and transmit video and data. Both fiber optic kits are designed to fit inside an AUTODOME power supply with all necessary connections.

Kit	Description	For Use With
VGA-FIBER-AN	Analog Multimode Fiber Optic Kit	AUTODOME 100/600 Series
VG4-SFPSCKT	Ethernet Media Converter Kit	AUTODOME 7000 Series

AUTODOME 600 Series Accessories

These accessories fit inside certain AUTODOME 600 Series housings and extend the camera's installation and usage options.

Accessory	Description	For Use With
VG4-SHTR-XF	Extended temperature heater module	VG5-613-ECS VG5-614-ECS VG5-623-ECS VG5-624-ECS

Bubbles for In-ceiling Cameras

Bubbles for legacy cameras in "VG4-", "VG5-1xx", "VG5-6xx" series*

Description	Bubble Part Number
Clear high-resolution acrylic	VGA-BUBBLE-CCLA
Tinted high-resolution acrylic	VGA-BUBBLE-CTIA

Clear rugged polycarbonate	VGA-BUBBLE-CCLR
Tinted rugged polycarbonate	VGA-BUBBLE-CTIR
Clear HD high-resolution acrylic	VGA-BUBHD-CCLA
Tinted HD high-resolution acrylic	VGA-BUBHD-CTIA
* with polycarbonate bubble rings	

* with polycarbonate bubble rings

Bubbles for legacy cameras in "VG5-7xx" series **

Description	Bubble Part Number
Clear rugged polycarbonate	VGA-BUBBLE-CCLR
Tinted rugged polycarbonate	VGA-BUBBLE-CTIR
Clear high-resolution acrylic, large	VGA-BUBLRG-CCLA
Tinted high-resolution acrylic, large	VGA-BUBLRG-CTIA

** with large polycarbonate bubble rings

Bubbles for current cameras in AUTODOME IP 7000* series

Description	Bubble Part Number
Clear high-resolution acrylic	VGA-BUBBLE-CCLA ¹
Tinted high-resolution acrylic	VGA-BUBBLE-CTIA ²
Clear rugged polycarbonate	VGA-BUBBLE-CCLR
Tinted rugged polycarbonate	VGA-BUBBLE-CTIR
Clear HD high-resolution acrylic	VGA-BUBHD-CCLA
Tinted HD high-resolution acrylic	VGA-BUBHD-CTIA

* with current versions of polycarbonate bubble rings ¹ Included with PAL camera models.

² Included with NTSC camera models.

Bubbles for current cameras in AUTODOME HD 7000** series

Description	Bubble Part Number
Clear HD high-resolution acrylic	VGA-BUBHD-CCLA
Tinted HD high-resolution acrylic	VGA-BUBHD-CTIA ³

** with acrylic rings

³ Included with camera.

Bubbles for Pendant Cameras

Description	Bubble Part Number
Clear high-resolution acrylic	VGA-BUBBLE-PCLA
Tinted high-resolution acrylic	VGA-BUBBLE-PTIA
Clear rugged polycarbonate	VGA-BUBBLE-PCLR
Tinted rugged polycarbonate	VGA-BUBBLE-PTIR
Clear rugged IK10-rated nylon	VGA-BUBBLE-IK10

Trim Rings

The following table describes the trim rings for each bubble.

Description	Bubble Part Number	Trim Ring Information
Clear high-resolution acrylic	VGA- BUBBLE- CCLA	Includes small rings. (Bubble comes assembled with white ring; if you want
Tinted high- resolution acrylic	VGA- BUBBLE- CTIA	black ring, you must swap the ring.) Fits any small in-ceiling can.
Clear rugged polycarbonate	VGA- BUBBLE- CCLR	Bubble only. If you have a tinted bubble but want to use a clear one, you must reuse the ring that came with the tinted bubble.
Tinted rugged polycarbonate	VGA- BUBBLE- CTIR	Bubble only. If you have a clear bubble but want to use a tinted one, you must reuse the ring that came with the clear bubble.
Clear high-resolution acrylic	VGA- BUBLRG- CCLA	Includes large rings. Only required for AUTODOME 700 models (VG5-7xx-).
Tinted high- resolution acrylic	VGA- BUBLRG- CTIA	Fits large in-ceiling can.
Clear HD high- resolution acrylic	VGA- BUBHD- CCLA	Includes small rings. The inner ring is part of the bubble and cannot be
Tinted HD high- resolution acrylic	VGA- BUBHD- CTIA	separated from it.

Technical specifications

Pendant Mounts

Dimensions Indoor Pendant Mounts ¹ (W×H x D) VGA-PEND-ARM 169.5 x 366.4 x 460.1 mm (6.67 x 14.43 x 18.12 in.) Outdoor Pendant Mounts ¹ (W×H x D) VGA-PEND-ARM 224.0 x 366.4 x 477.6 mm (8.82 x 14.43 x 18.8 in.) VGA-PEND-ARM 224.0 x 366.4 x 477.6 mm (6.67 x 15.4 mm (6.67 x 8.52 in.)) VGA-PEND-WPLATE 169.5 x 216.4 mm (6.67 x 8.52 in.) VGA-PEND-WPLATE (W x H) 175.0 x 183.0 x 58.9 mm (6.9 x 7.6 x 2.3 in.)) VG4-A-9541 219.1 x 236.0 x 216.4 mm					
VGA-PEND-ARM 169.5 x 366.4 x 460.1 mm (6.67 x 14.43 x 18.12 in.) Outdoor Pendant Mounts ¹ (W x H x D) VGA-PEND-ARM 224.0 x 366.4 x 477.6 mm (8.82 x 14.43 x 18.8 in.) Pendant Mount Accessories VGA-PEND-WPLATE (W x H) 169.5 x 216.4 mm (6.67 x 8.52 in.) VGA-P541 (W x H x D) 175.0 x 183.0 x 58.9 mm (6.9 x 7.6 x 2.3 in.)	Dimensions				
VGA-PEND-ARM 224.0 x 366.4 x 477.6 mm (8.82 x 14.43 x 18.12 in.) VGA-PEND-ARM 224.0 x 366.4 x 477.6 mm (8.82 x 14.43 x 18.8 in.) Pendant Mount Accessories 169.5 x 216.4 mm (6.67 x 8.52 in.) VGA-PEND-WPLATE (W x H) 169.5 x 216.4 mm (6.67 x 8.52 in.) VGA-A-9541 (W x H x D) 175.0 x 183.0 x 58.9 mm (6.9 x 7.6 x 2.3 in.)	Indoor Pendant Mounts ¹ (V	V x H x D)			
VGA-PEND-ARM 224.0 x 366.4 x 477.6 mm (8.82 x 14.43 x 18.8 in.) Pendant Mount Accessories VGA-PEND-WPLATE (W x H) 169.5 x 216.4 mm (6.67 x 8.52 in.) VG4-A-9541 (W x H x D) 175.0 x 183.0 x 58.9 mm (6.9 x 7.6 x 2.3 in.)	VGA-PEND-ARM	10010 / 00001 / / 10012 /////			
VGA-PEND-WPLATE (W x H) 169.5 x 216.4 mm (6.67 x 8.52 in.) VG4-A-9541 (W x H x D) 175.0 x 183.0 x 58.9 mm (6.9 x 7.6 x 2.3 in.)	${\rm Outdoor}{\rm Pendant}{\rm Mounts}^1$	(W x H x D)			
VGA-PEND-WPLATE (W x H) 169.5 x 216.4 mm (6.67 x 8.52 in.) VG4-A-9541 (W x H x D) 175.0 x 183.0 x 58.9 mm (6.9 x 7.6 x 2.3 in.)	VGA-PEND-ARM				
(W x H) (6.67 x 8.52 in.) VG4-A-9541 175.0 x 183.0 x 58.9 mm (W x H x D) (6.9 x 7.6 x 2.3 in.)	Pendant Mount Accessorie	IS			
(W x H x D) (6.9 x 7.6 x 2.3 in.)		10010 / 2101 1 1 1 1			
VG4-A-9542 219.1 x 236.0 x 216.4 mm	10111100112	1.010 / 10010 / 0010 /////			
	VG4-A-9542	219.1 x 236.0 x 216.4 mm			

LTC 9230/01	254.0 x 254.0 mm
(W x H)	(10.0 x 10.0 in.)
VGA-ROOF-MOUNT	1,022.4 x 1,190.8 mm
(W x H)	(40.25 x 46.88 in.)
(W x H x D)	(6.83 x 9.3 x 5.25 in.)

1. Dimensions include the mount and the connected pendant housings.

The VGA-ROOF-MOUNT has 1.5-in. NPT tapered male threads.

Power Supplies

Model	Input	Output Rating	Input Fuses	Output Fus	es
				Camera	Heater
VG4-A- PSU0	24 VAC, 50/60 Hz	24 V @ 96 VA	5.0 A	2.0 A	3.15 A
VG4-A- PSU1	120 VAC, 50/60 Hz	24 V @ 96 VA	1.6 A	2.0 A	3.15 A
VG4-A- PSU2	230 VAC, 50/60 Hz	24 V @ 96 VA	0.8 A	2.0 A	3.15 A

Mechanical

Certifications	UL, CE, Plenum Rated
Dimensions (W x H x D), all models ²	170.0 x 216.4 x 105.0 mm (6.69 x 8.52 x 4.13 in.)
Construction Material	Cast Aluminum
Standard Color	White (RAL9003)
Standard Finish	Powder coated, sand finish

 $\ensuremath{\mathbf{2}}.$ Dimensions for power supplies include the cover.

Environmental

Operating Temperature	-60°C to 55°C (-76°F to 131°F)
Humidity	0% to 100%, condensing
Environmental Protection	IP66, IK 8 (IEC 62262)

Fiber Optic Kits

VGA-FIBER-AN	
Description	Multimode Fiber Optic Module
Compatible Receiver	LTC 4629 Series
Optical Fiber Compatibility	50/125 μm, 62.5/125 μm, low loss multimode glass fiber, rated for a minimum system bandwidth of 20 MHz
Max. Distance	4.0 km (2.5 miles)
Optical Budget	14 dB

Connector	One	e (1) ST connector		
Wavelength (video/data)	850	850 nm / 1310 nm		
VG4-SFPSCKT				
Description	Req	Fiber Optic Ethernet Media Converter kit. Requires a small form-factor pluggable (SFP) module (sold separately).		
Data Interface	Ethe	ernet		
Data Rate	IEEI Full	10/100 Mbps IEEE 802.3 Compliant Full Duplex or Half Duplex Electrical Port Full Duplex Optical Port		
Compatible Receiver	CNF	FE2MC		
Installation	Installed inside a VG4-A-PA1, VG4-A-PA2, VG4-A-PSU1 or a VG4-A-PSU2 power supply box with supplied mounting hardware			
SFP Modules				
Description		Interchangeable modules available for use with MMF or SMF optical fiber.		
Data Interface		Ethernet		
Data Rate		10/100 Mbps IEEE 802.3 Compliant		
Mechanical				
Dimensions (W x H x D)				
• SFP-2 and SFP-3		13.5 x 8.5 x 55.5 mm (0.5 x 0.3 x 2.2 in.)		
 SFP-23, SFP-24 SFP-25, SFP-26 		13.5 x 8.5 x 63.8 mm (0.5 x 0.3 x 2.5 in.)		
Weight (all SFP module	s)	0.23 kg (.05 lb)		

	Туре	Connector	Wavelength (transmit/ receive)	Max. Distance
SFP-2	MMF	Duplex LC	1310 nm / 1310 nm	2 km (1.2 miles)
SFP-3	SMF	Duplex LC	1310 nm / 1310 nm	20 km (12.4 miles)
SFP-25	MMF	Single SC	1310 nm / 1550 nm	2 km (1.2 miles)
SFP-26	MMF	Single SC	1550 nm / 1310 nm	2 km (1.2 miles)
Fiber Compatibility				

Optical Fiber Compatibility, MMF	$50/125 \ \mu m$ MMF. For $50/125 \ \mu m$ fiber, subtract 4 dB from the specified optical budget value. Must meet or exceed fiber standard ITU-T G.651.
Optical Fiber Compatibility, SMF	$810/125~\mu\text{m}$ SMF. Must meet or exceed fiber standard ITU-T G.652.
Optical Distance Specifications	Specified transmission distances are limited to the optical loss of the fiber and any additional loss introduced by connectors, splices, and patch panels. The modules are designed to operate over the entire optical loss budget range, so they do not require a minimum loss in order to operate.

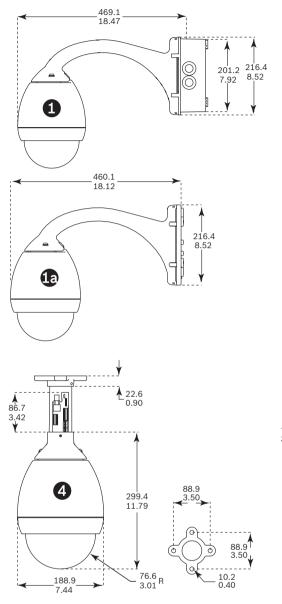
Heating Module

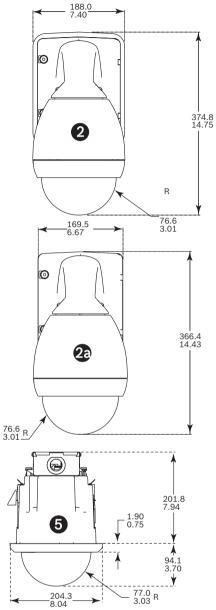
VG4-SHTR-XT	Extended temperature heater module extends
	temperature range to $-60^{\circ}C$ ($-76^{\circ}F$); for
	AUTODOME 600 Series Outdoor Pendants only

VGA-BUBBLE-IK10 for Pendant Cameras

Construction material	Nylon
Size	ø 181.80
External Mechanical Impact (IK Code or Impact rating)	IK10
UV Rating for Sunlight	F1

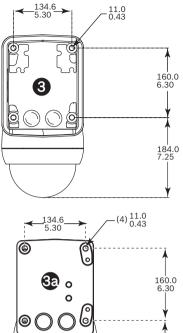
Dimensions: Indoor AUTODOMEs with Mounting Options



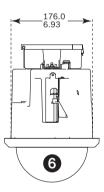


5

6





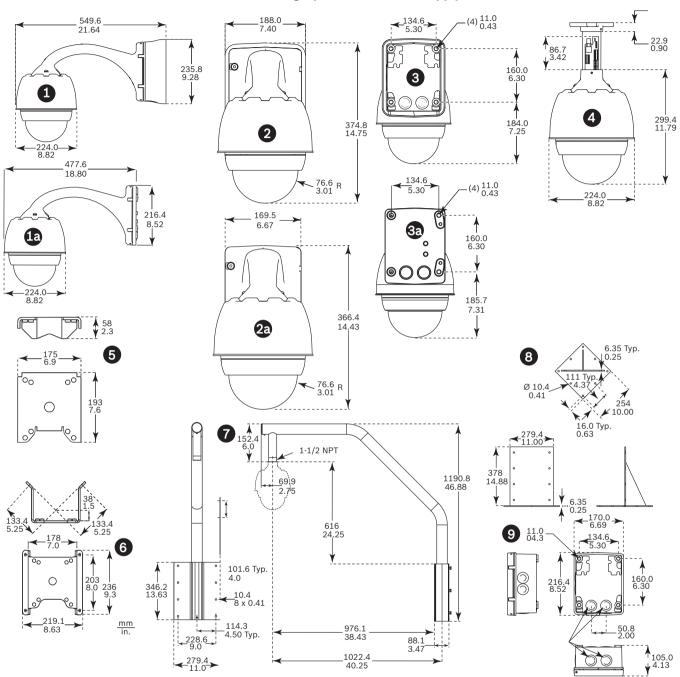




Indoor System Dimensions

Reference	Description
1	Wall Mount – Side with power supply
1a	Wall/Mast Mount - Side with VGA-PEND-WPLATE
2	Wall Mount – Front with power supply and trim skirt
2a	Wall Mount – Front with power supply
3	Wall Mount – Back with power supply and trim skirt
3a	Wall Mount – Back with power supply
4	Pipe Mount

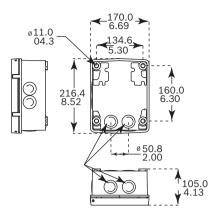
In-ceiling Mount – Front
In-ceiling Mount – Side



Dimensions: Outdoor AUTODOMEs with Mounting Options and Power Supply Box

Outdoor System Dimensions

Reference	Description	4	Pipe Mount
1	Wall Mount – Side with power supply and trim skirt	5	Mast (Pole) Mount Adapter
1a	Wall/Mast Mount – Side with VGA-PEND-WPLATE	6	Corner Mount Adapter
2	Wall Mount – Front with power supply and trim skirt	7	Roof Mount
2a	Wall Mount – Front with power supply	8	Roof Mount Adapter
3	Wall Mount – Back with power supply and trim skirt	9	Power Supply for Pipe and Roof Mounts
3a	Wall Mount – Back with power supply		



VG4-PSUx Dimensional drawing

Ordering information

VGA-PEND-ARM Pendant Arm with Wiring

Compatible with an AutoDome Series pendant housing Order number VGA-PEND-ARM

VGA-PEND-WPLATE Mounting Plate

Mounting plate for VGA-PEND-ARM, compatible with an AutoDome Series camera Order number **VGA-PEND-WPLATE**

VGA-ROOF-MOUNT Roof Mount

Roof parapet mount, white (VG4-A-9543 Pipe Mount Cap required. Available separately.) Order number **VGA-ROOF-MOUNT**

LTC 9230/01 Flat Roof Mount Adapter

For mounting a unit in an upright position on a flat surface for roof parapet mount VGA-ROOF-MOUNT Order number LTC 9230/01

VG4-A-9541 Pole Mount Adapter

Pole mount adapter for an AUTODOME pendant arm or a DINION imager, designed for poles with a diameter of 100-380 mm (4-15 in.), white Order number **VG4-A-9541**

VG4-A-9542 Corner Mount Adapter

Corner mount adapter for an AUTODOME pendant arm or a DINION imager Order number VG4-A-9542

VG4-A-9543 Pipe Mount

Pipe mount, white, for an AutoDome Series pendant housing Order number **VG4-A-9543**

VGA-IP54K-IC IP54 In-ceiling Gasket Kit for AutoDome 100/600 Series

Gasket kit for AutoDome 100 and 600 Series AutoDome In-ceiling mounts required for IP54 environmental rating Order number **VGA-IP54K-IC**

VGA-IC-SP In-ceiling Support Kit for Various Bosch Dome Cameras

Suspended ceiling support kit for AUTODOME 100/600/7000 Series cameras Order number VGA-IC-SP

VG4-A-PA0 Pendant Arm Mount

Pendant arm mount with power supply box for an AUTODOME Series camera, no transformer, white Order number **VG4-A-PA0**

VG4-A-PA1 Pendant Arm Mount with 120 VAC Transformer

Pendant arm mount with power supply box for an AUTODOME Series camera with a 120 VAC transformer, white Order number **VG4-A-PA1**

VG4-A-PA2 Pendant Arm Mount with 230 VAC Transformer

Pendant arm mount with power supply box for an AUTODOME Series camera with a 230 VAC transformer, white Order number **VG4-A-PA2**

VG4-A-PSU0 24 VAC Power Supply Unit

Power supply, 24 VAC input, for a PTZ camera in the AUTODOME Series. White, aluminum enclosure with cover, rated IP66 and IK 08. 100 W output. Optional trim skirt (sold separately). Order number **VG4-A-PSU0**

VG4-A-PSU1 120 VAC Power Supply Unit

Power supply with transformer, 120 VAC input, for an AUTODOME or MIC7000 Series PTZ camera. White, aluminum enclosure with cover, rated IP66 and IK 08. 100 W output. Optional trim skirt (sold separately). Order number VG4-A-PSU1

VG4-A-PSU2 230 VAC Power Supply Unit

Power supply with transformer, 230 VAC input, for an AUTODOME or MIC7000 Series PTZ camera. White, aluminum enclosure with cover, rated IP66 and IK 08. 100 W output. Optional trim skirt (sold separately). Order number VG4-A-PSU2

VGA-SBOX-COVER Cover for AutoDome Power Supply Boxes

Order number VGA-SBOX-COVER

VG4-A-TSKIRT Trim Skirt for AutoDome Power Supply Boxes

Trim skirt for the following AutoDome Series power supply boxes: VG4-A-PSU0, VG4-A-PSU1, and VG4-A-PSU2 Order number **VG4-A-TSKIRT**

VGA-FIBER-AN Analog Multimode Fiber Optic Kit

Analog multimode video transmitter/data receiver fiber optic kit Order number **VGA-FIBER-AN** VG4-SFPSCKT Fiber Optic Ethernet Media Converter Kit Ethernet media converter video transmitter/data receiver fiber optic kit Order number VG4-SFPSCKT

VG4-SHTR-XT Heating Module

Extended temperature heater module extends temperature range to -60°C (-76°F) for AutoDome 100 and 600 Series Outdoor Pendants only Order number **VG4-SHTR-XT**

VGA-BUBBLE-CCLR Clear Rugged Bubble for an In-ceiling Housing

Impact resistant polycarbonate bubble Order number VGA-BUBBLE-CCLR

VGA-BUBBLE-CCLA Clear High-resolution Bubble for an In-ceiling Housing Low-impact acrylic bubble Order number VGA-BUBBLE-CCLA

VGA-BUBBLE-CTIR Tinted Rugged Bubble for an In-ceiling Housing Impact resistant polycarbonate bubble

Order number VGA-BUBBLE-CTIR

VGA-BUBBLE-CTIA Tinted High-resolution Bubble for an In-ceiling Housing Low-impact acrylic bubble Order number VGA-BUBBLE-CTIA

VGA-BUBBLE-PCLR Clear Rugged Bubble for a Pendant Housing

Impact resistant polycarbonate bubble Order number **VGA-BUBBLE-PCLR**

VGA-BUBBLE-PCLA Clear High-resolution Bubble for a Pendant Housing Low-impact acrylic bubble

Order number VGA-BUBBLE-PCLA

VGA-BUBBLE-PTIR Tinted Rugged Bubble for a Pendant Housing

Impact resistant polycarbonate bubble Order number **VGA-BUBBLE-PTIR**

VGA-BUBBLE-PTIA Tinted High-resolution Bubble for a Pendant Housing Low-impact acrylic bubble Order number VGA-BUBBLE-PTIA

VGA-BUBLRG-CCLA AD Large InCeil Can HighRes Bubble Clear Order number VGA-BUBLRG-CCLA

VGA-BUBLRG-CTIA AD Large InCeil Can HighRes Bubble Tint Order number VGA-BUBLRG-CTIA

Order number VGA-BUBLRG-CTIA

VGA-BUBHD-CCLA Clear HD High-Resolution Acrylic Bubble for In-Ceiling AUTODOME cameras Order number VGA-BUBHD-CCLA VGA-BUBHD-CTIA Tinted HD High-Resolution Acrylic Bubble for In-Ceiling AUTODOME cameras Order number VGA-BUBHD-CTIA

VGA-BUBBLE-IK10 IK10 Bubble for pendant housing

IK10-rated bubble qualified for use with AUTODOME 7000 HD cameras with pendant housings Order number **VGA-BUBBLE-IK10**

Represented by:

Europe, Middle East, Africa: Europe, Miodie East, Africa: Bosch Security Systems B.V. P.O. Box 80002 5600 JB Eindhoven, The Netherlands Phone: + 31 40 2577 284 emea.securitysystems@bosch.com emea.boschsecurity.com

2478531851 | en, V15, 21. Jul 2016

© Bosch Security Systems 2016 | Data subject to change without notice

North America: Bosch Security Systems, Inc. 130 Perinton Parkway Fairport, New York, 14450, USA Phone: +1 800 289 0096 Fax: +1 585 223 9180 onlinehelp@us.bosch.com www.boschsecurity.us

Asia-Pacific: Robert Bosch (SEA) Pte Ltd, Security Systems 11 Bishan Street 21 Singapore 573943 Phone: +65 6571 2808 Fax: +65 6571 2609 apr.securitysystems@bosch.com www.boschsecurity.asia